

TRAde Control and Expert System New Technology







Release Notes V.5.1.0

Updated: January 2020



TABLE OF CONTENT

CHED-PP	
New major features	
→ Split function	
→ Workflow for Bulk validation	3
→ Workflow for Onward transportation	7
→ Workflow for Re-entry	11
→ Workflow for Transit	
→ Laboratory tests sample date	
→ Inspection fees	
→ Post-import checks	
→ Modify reasons for refusal with no time limit	
→ Appropriate inspection frequencies	
RESOLUTION OF BUGS:	19
РНҮТО	20
CHED-P	21
Bug corrections	21
NEW MAIOR FEATURES	25



CHED-PP

New major features

Split function

The split function is now available for CHED-PP. This allows to release the consignment in more steps.

On a **Validated** CHED-PP with a BCP inserted as Place of destination (Box I.7), the Responsible for the consignment has the possibility, from the button *Actions*, to click on **Split**.



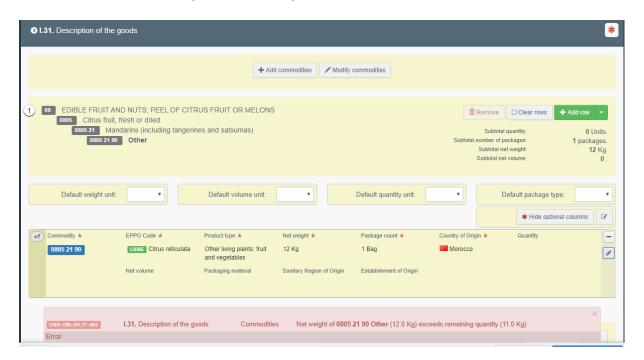
The split action will generate a subsequent CHED, linked to the first Validated one.

The subsequent CHED-PP will be already pre-filled in with the information of the previous, and the RFC will only need to provide the final Place of Destination (Box I.7) and indicate in Box I.31 Description of the goods the quantity to be released.

The RFC can then *Submit* for decision to the BCP indicated in the first CHED, which is the authority that **will Validate the subsequent**.



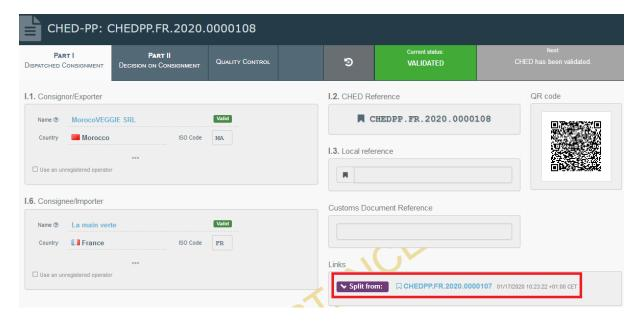
If the net weight to be released exceeds the total net weight in the first CHED, the system will not allow the submission showing an error message.



If the net weight to be released is less than or equal to the total net weight in the first CHED, the RFC will be able to **Submit for decision** and wait for the finalisation of the CHED from the BCP.

There can be many split actions, until the maximum total net weight of the first CHED is reached.

First and subsequent(s) CHEDs will be linked.

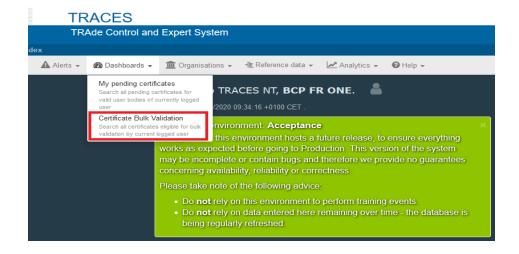


Workflow for Bulk validation

The Bulk Validation functionality will be available for relevant commodities and Wood Packaging Material in TNT a few days after the release.

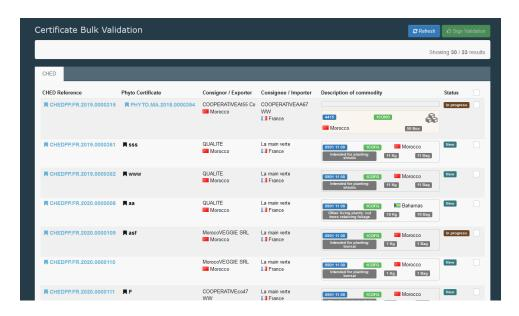
Bulk validation allows the validation of multiple CHED-PPs at the same time, where no check on the consignment is needed, without opening them and completing Part II.

The CHED-PPs including **only** relevant commodities in status NEW and IN PROGRESS, and with purpose "Internal market" or "Transfer to control point", will be shown in the dedicated **Dashboard for Bulk Validation**.

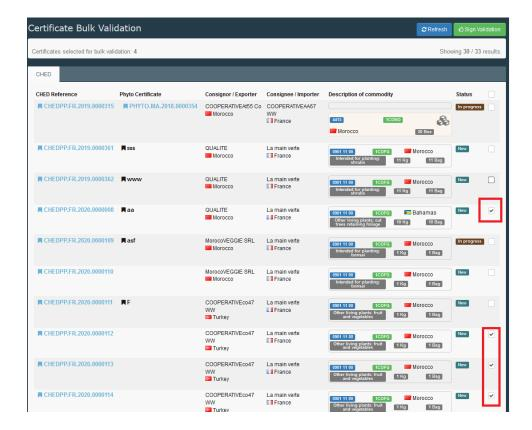




As BCP assigned in **Box 1.4**, the user can access the list of CHED-PPs for Bulk validation from the menu **Dashboard > Certificate Bulk Validation**.



From this screen, it is possible to select one or more CHED-PPs by ticking the box on the right.

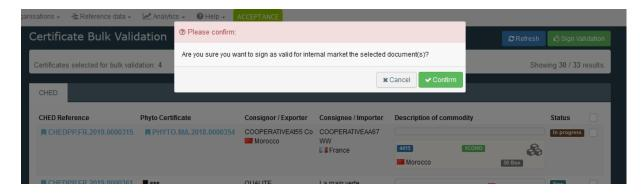




When the selection is complete, the user can click on "Sign validation" in the upright corner.



The system will show a pop-up window, asking for confirmation of the action:



After clicking on "Confirm", the user will get a green message of confirmation:



It is possible to notice that the total number of CHEDs in the right corner decreases real-time as some of them are validated.

The Bulk-validated CHED-PPs disappear from the list in the Dashboard, but they can be found in the menu **Certificates > CHED > Search.**

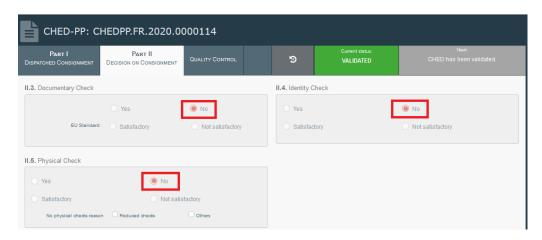


Please note: only the CHED-PPs with purpose **Internal market** and **Transfer to CP** will be shown in the dedicated dashboard.




Moreover, all CHED-PPs for "transfer to CP" to be Bulk-validated, will be automatically converted, at the moment of the Bulk Validation, to CHED-PPs for <u>Internal market</u>. The Bulk-validated CHED-PPs will be in status *Validated*, but with no checks performed.

If there is an error in of the CHED-PPs selected for Bulk validation, the system will display a message and the CHED-PP will have to be opened and handled with the normal workflow.



The PDF will also show **no checks** performed.



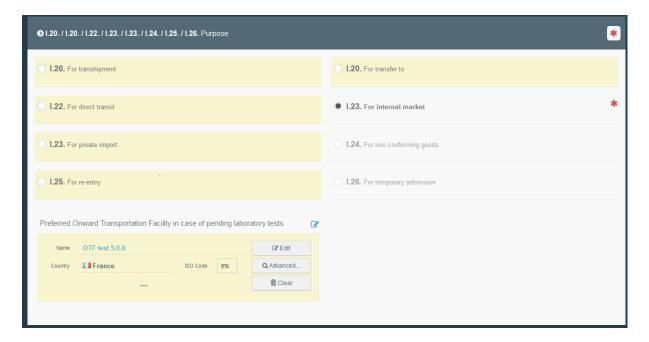
Bulk validation only applies to CHED-PP.



Workflow for Onward transportation

The workflow for Onward transportation is now available for CHED-PP.

In case the consignment is selected for Onward Transportation, the Responsible for the consignment has the possibility in Part I of the CHED-PP (I.20. / I.20. / I.22. / I.23. / I.23. / I.24. / I.25. / I.26. Purpose) to choose the onward transportation facility where he would prefer the consignment to be sent.



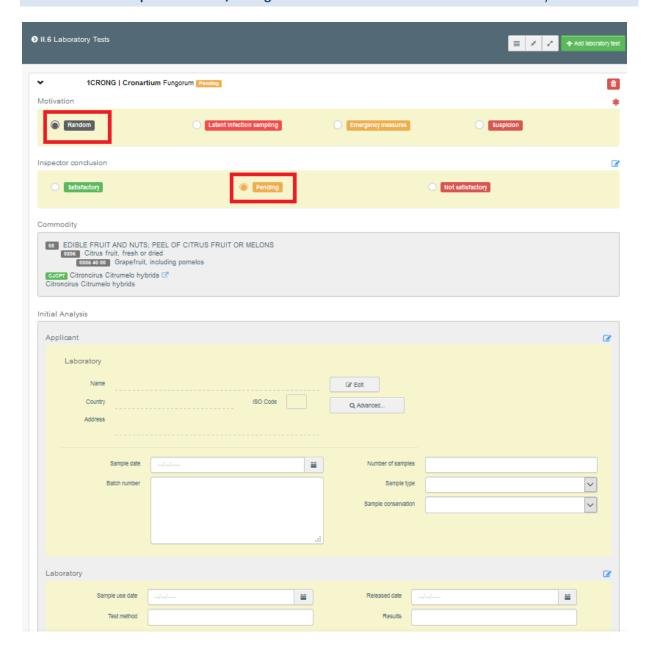
The BCP can change this information at any time before authorizing the onward transportation.

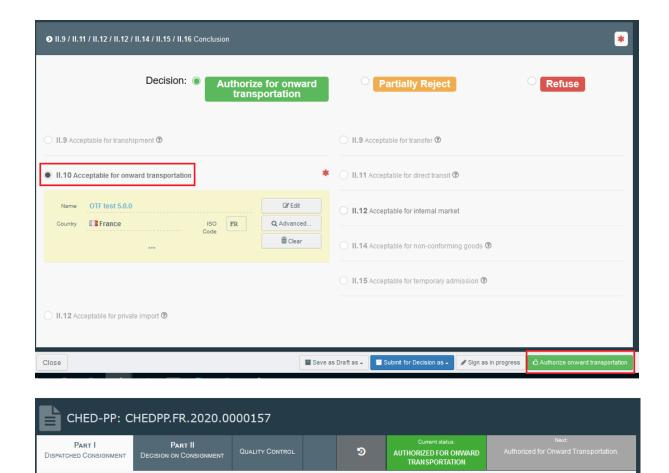
With pending laboratory test results and motivation "Random" selected, the consignment can be authorised by the BCP to move towards the Onward transportation facility, by selecting the option II.10 Acceptable for onward transportation in the Box Conclusion in Part II.

Clicking on the button "Authorize for onward transportation" will finalise this first CHED-PP, which will be in status Authorised for onward transportation.



Please note that when the Conclusion "Acceptable for onward transportation" is selected, the Box I.27 Means of transport after BCP/Storage in Part I of the CHED-PP becomes mandatory.





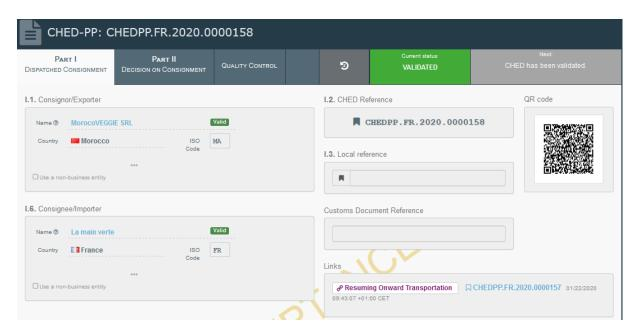
To complete the workflow, once the lab test results have been received, the BCP responsible for the Onward transportation facility (the BCP of the first CHED-PP) has the possibility, from the action button of the CHED-PP authorised for onward transportation to click on "Resume onward transportation"





This will generate a subsequent CHED-PP, where all the fields will be already completed and copied from the first one, except the checks in Part II and the lab test fiche. The BCP will then complete the missing information (decision on physical checks and lab test fiche) and will be able to finalise the CHED-PP (Validate, Reject, Partially reject etc).

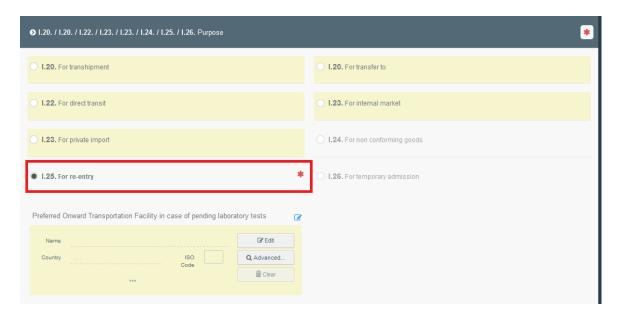
Both first and subsequent CHED-PP will be linked.





→ Workflow for Re-entry

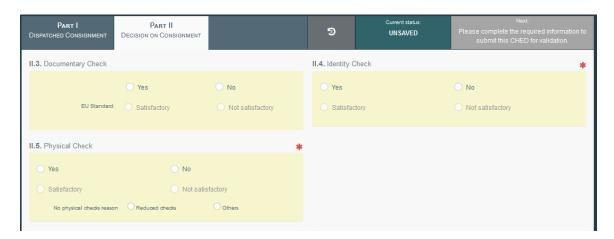
In case of re-entry of goods originating in and returning to the Union after refusal of entry by a third country, it is possible now to select in Part I of the CHED-PP, option I.25 for re-entry in Box I.20. / I.20. / I.22. / I.23. / I.24. / I.25. / I.26. Purpose.



It is also possible to select an EU country of origin in Box I.31 Description of the goods.



In part II, all checks will be set as mandatory.

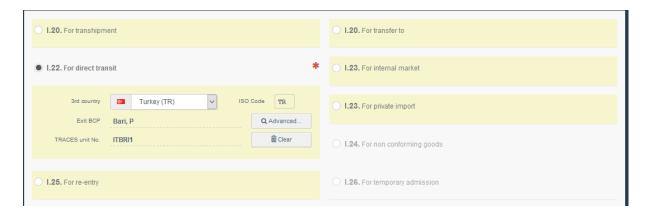


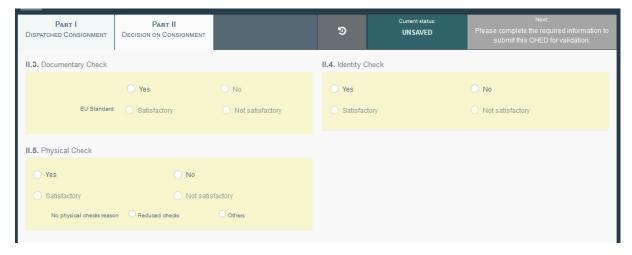


Workflow for Transit

To be compliant with the relevant legislation, in a CHED-PP with purpose **"For direct transit"**, Documentary check are not mandatory anymore for the finalisation of the document.

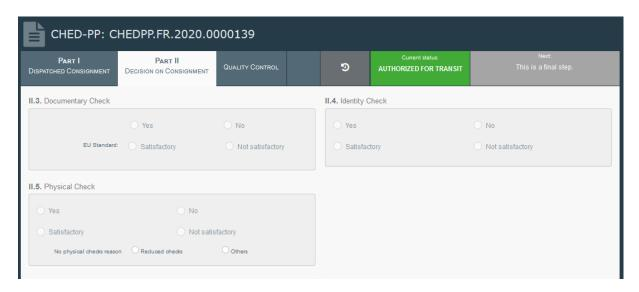
When this purpose is chosen, and the consignment is not selected for any control, the CHED-PP can be validated without any check performed.







After Validation, the CHED-PP will be in status Authorised for Transit, showing **no check** performed.



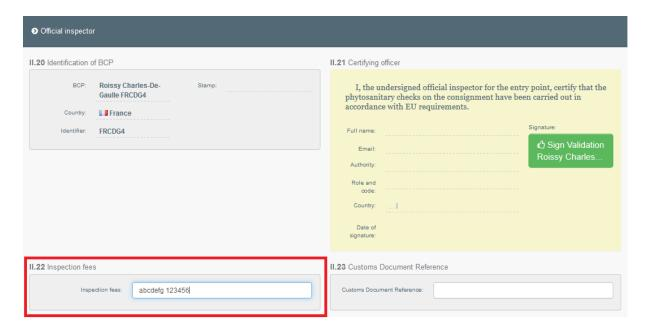
▶ Laboratory tests sample date

The Sample date of laboratory tests must be a date **after** the one of the prior notification in Box I.10.



Inspection fees

The free text box II.22 is now available in Part II of the CHED-PP.



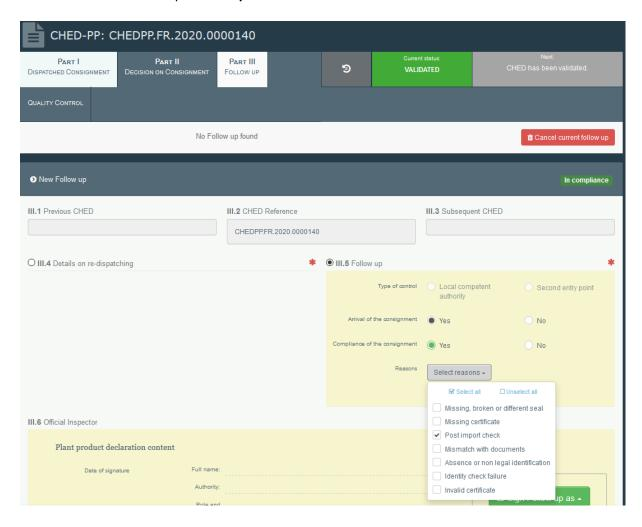
And it will be displayed in the PDF as well.

EUROPEAN UNION CHED-PP								
	II.1 Previous CHED	I	II.2. CHED Reference CHEDPP.FR.2020.000014	10		II.24 Subsequent CHEDs		
			T			No □		
	II.3. Documentary Check			II.4. Iden	tity Check	Yes C		
	EU Standard Satisfactory Not satisfactory		Satisfactory Not satisfactory		isfactory 🗆			
l	II.5. Physical Check	Yes [□ No □	II.6 Labo	ratory Tests	Yes 🗆	No ☑	
ᄩ	Satisfactory Not satisfactory		Test					
l e					Random 🗌	Suspicion 🗌		
on consignment				Results	Pending 🗆	Satisfactory	Not satisfactory	
	II.20 Identification of BCP		II.21 Cer	tifying officer				
	BCP Roissy Charles- Stamp De-Gaulle FRCDG4		I, the undersigned official inspector for the entry point, certify that the phytosanitary checks on the consignment have been carried out in accordance with EU requirements.					
n	Unit number FRCDG4			Full na	me	Signature		
isio	II.22 Inspection fees	abcdefg 1234	456	Date of signatu				
Part II: Decision						Δ.		



→ Post-import checks

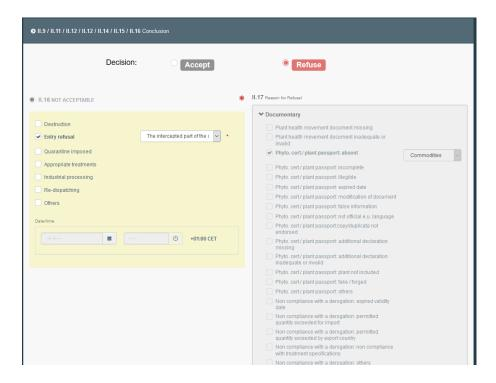
A new reason for follow-up "Post-import check" is now available in Part III of the CHED-PP.



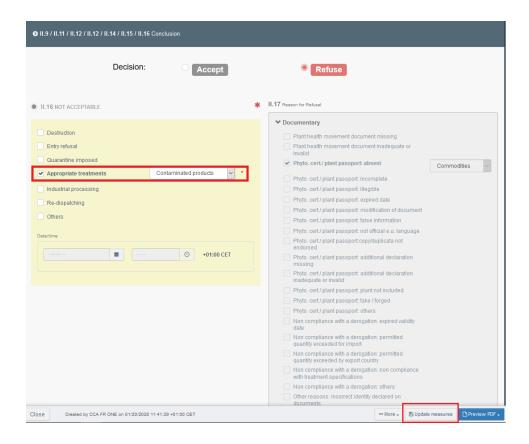


Modify reasons for refusal with no time limit

It is now possible to update the measure selected in Box II.16 **after** the CHED-PP has been rejected, with no time limit.



The box remains editable after the CHED-PP has been signed for Rejection. Therefore, it is possible to access the CHED-PP and modify the measure. To confirm the modification and update the PDF, click on the button "**Update measure**" at the bottom.

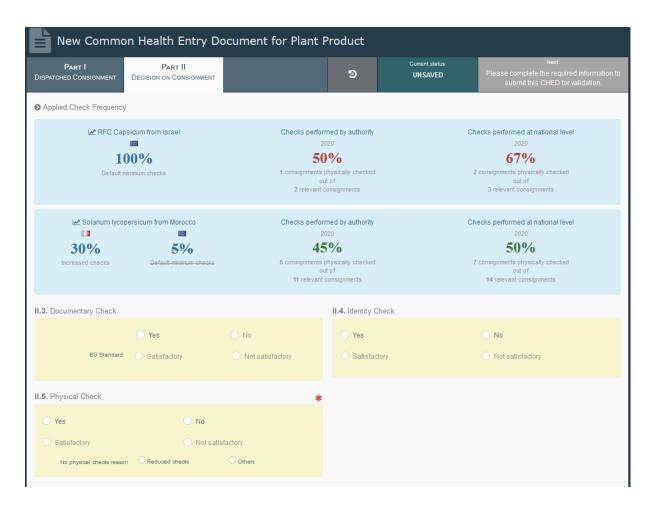


Appropriate inspection frequencies

A few days after the release of this version, all the appropriate inspection frequencies will be set-up for the relevant commodities and WPM.

- 100% check (all check mandatory in Part II)
- Reduced frequency check
- 1% check (commodities in Part B of Annex XI to Regulation (EU) 2019/2072)

The blue banners in PART II will show the correct frequencies applicable to each commodity present in the CHED-PP. Moreover, the system will suggest the correct mandatory/not mandatory checks to be performed.



In this example, *Solanum lycopersicum* from Morocco is subject to a Reduced frequency check (5% of consignments to be physically checked, as required at EU level). If this were the only commodity in the CHED-PP, Physical check would not be mandatory. However, the system is requiring the user to complete all checks because *Capsicum* from Israel is subject to a 100% frequency. This is an improvement, as before the system only required physical check to be completed in such a case.

Commodities under Art. 73 of Regulation (EU) 2016/2031 will be set-up at 1% frequency. They will be eligible for Bulk Validation.

With this version, in the workflow for Transfer to CP, the system will show in Part II of the subsequent CHED-PP the correct frequency of checks performed at the CP, and not at the BCP chosen in Part I of the first CHED.

Moreover, it will be possible to Transfer to CP commodities set-up at 100% check, as the system will not require anymore mandatory identity and physical check in the first CHED-PP.



When a check is not satisfactory, Rejection can be signed without completing the other checks

In case of commodities for which all checks are mandatory, and the Doc. check is not satisfactory, there will be no need any more to record the result of the other controls. It is sufficient that one of the checks is not satisfactory to reject the CHED-PP.

Resolution of bugs:

- → The BCP mentioned in Box I.4 of the first CHED-PP could not access the subsequent CHED-PP of a Transfer.
- → It was not possible to validate a subsequent CHED-PP of a transfer to CP in status NEW or IN PROGRESS due to an error on the Documentary check performed at BCP.



PHYTO

Phytosanitary requirements have been updated according to Annex VII to Regulation (EU) 2019/2072.



CHED-P

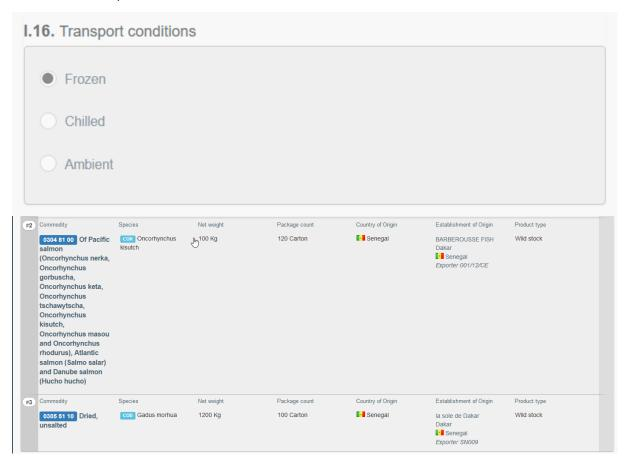
Bug corrections

Temperature of goods compatibility.

When selecting two CN codes with different temperatures choices, like "0304 81 00 Of Pacific salmon" with choice *Frozen* and "0305 51 10 Dried, unsalted" with choices Frozen, chilled or ambient, the machine was displaying a error message:



Now, it is possible to associate two codes with different temperatures selection, providing of course the choice of temperature is the same.





Number of alphanumeric characters in the field "Batch number"

It is now possible to introduce 250 characters in this box, which will be fully displayed in the PDF print:

15 January 2020 00:00:00 +0100 CET

15 January 2020 00:00:00 +0100 CET

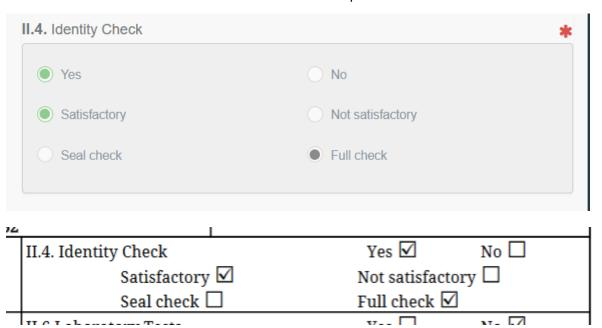
D1 - - J

Sample date 15/01/2020

Batch number 1234567890123456789012345678901234

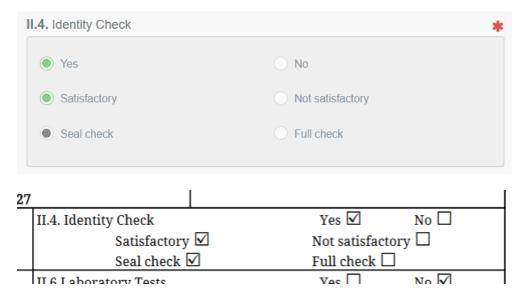
➡ Field II.4 Identity check: Seal check / Full check option

When Identity checks is performed, the precise identity check has to be indicated by choosing either "Seal check" or "Full check". This is also visible in the PDF print.





For seal check:



▶ Box II.16 Not Acceptable measures: Allow to update CHED Rejection Measures

In case of rejection, the box II.16 must be completed to be able to reject the CHEDP. It is now possible to reject the CHEDP and left the box II.16 information pending. The PDF is modified accordingly.

Please pay attention that it is not possible to modify the date indicated.





Faulty translation in boxes I.35 Declaration and II.21 certifying officer in PDF for CHEDA-P

The PDF of these boxes were displaying the mention from the CHED-PP with references to phytosanitary checks. This has been corrected and the boxes are now conforming to the regulation.

I.35 Declaration

I, the undersigned operator responsible for the consignment detailed above, certify that to the best of my knowledge and belief the statements made in Part I of this document are true and complete, and I agree to comply with the requirements of Regulation (EU) 2017/625 on official controls, including payment for official controls, as well as for re-dispatching consignments, quarantine or isolation of animals, or costs of euthanasia and disposal where necessarv.

L35 Declaration

I, the undersigned operator responsible for the consignment detailed above, certify that to the best of my knowledge and belief the statements made in Part I of this document are true and complete, and I agree to comply with the requirements of Regulation (EU) 2017/625 on official controls, including payment for official controls, as well as for re-dispatching consignments, quarantine or isolation of animals, or costs of euthanasia and disposal where necessary.

Date of signature

Name of Signatory

Signature

II.21 Certifying officer

I the undersigned official veterinarian, or designated official agent, certify that the veterinary checks on this consignment have been carried out in accordance with EU requirements and where applicable in accordance with the national requirements of the Member State of destination

II.21 Certifying officer

I the undersigned official veterinarian, or designated official agent, certify that the veterinary checks on this consignment have been carried out in accordance with EU requirements and where applicable in accordance with the national requirements of the Member State of destination

Full name BCP FR ONE Signature

Date of 15 January 2020 signature 11:29:47 +0100

CET



New major features

None so far!